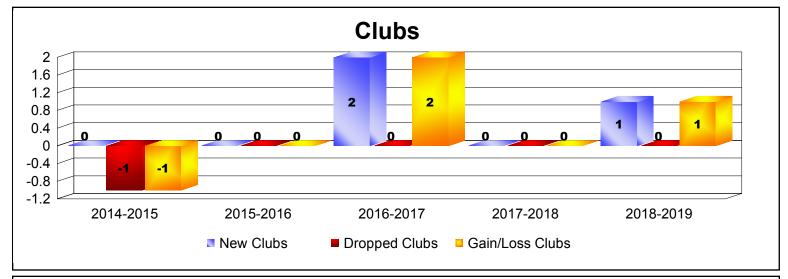
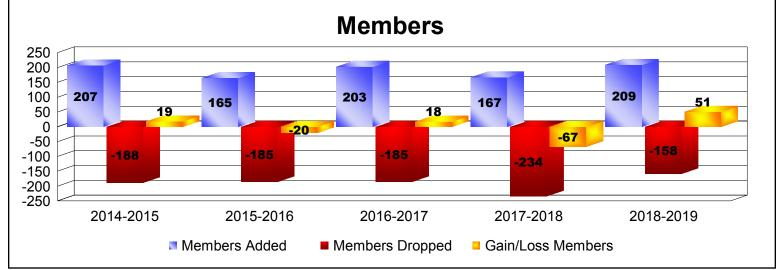
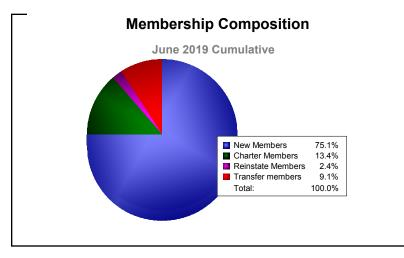
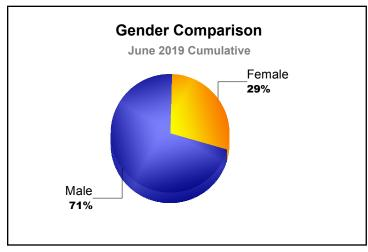
District 201C2 As of June 2019 Cumulative

Year	New Clubs	Dropped Clubs	Gain/ Loss Clubs	New Members	Charter Members	Reinstate Members	Transfer Members	Total Member Added	Total Members Dropped	Gain/ Loss Members
2014-2015	0	-1	-1	184	0	2	21	207	-188	19
2015-2016	0	0	0	148	1	3	13	165	-185	-20
2016-2017	2	0	2	120	65	3	15	203	-185	18
2017-2018	0	0	0	152	1	7	7	167	-234	-67
2018-2019	1	0	1	157	28	5	19	209	-158	51
Average	1	0	0	152	19	4	15	190	-190	0









MBR0065 Page 1 of 1 10/3/2019 3:08:34PM